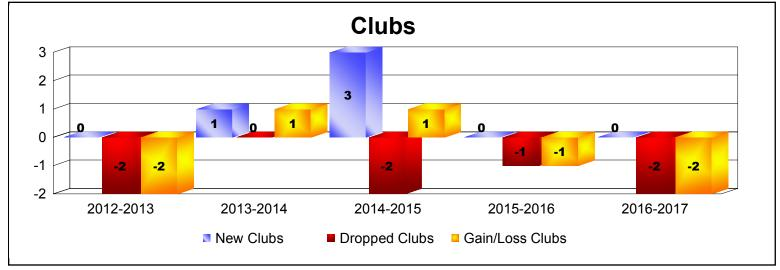
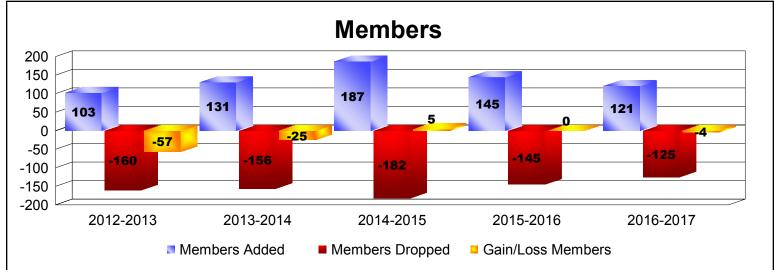
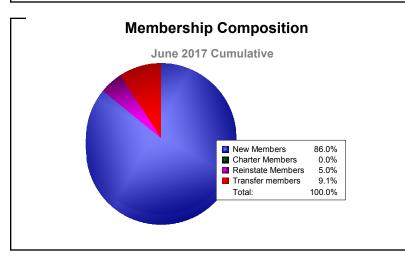
District 7 L

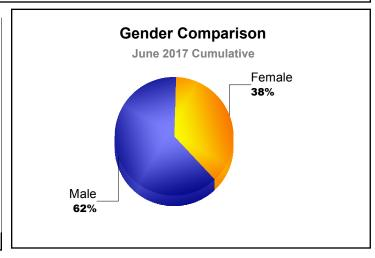
As of June 2017 Cumulative

Year	New Clubs	Dropped Clubs	Gain/ Loss Clubs	New Members	Charter Members	Reinstate Members	Transfer Members	Total Member Added	Total Members Dropped	Gain/ Loss Members
2012-2013	0	-2	-2	97	0	2	4	103	-160	-57
2013-2014	1	0	1	98	27	2	4	131	-156	-25
2014-2015	3	-2	1	98	74	6	9	187	-182	5
2015-2016	0	-1	-1	123	2	8	12	145	-145	0
2016-2017	0	-2	-2	104	0	6	11	121	-125	-4
Average	1	-1	-1	104	21	5	8	137	-154	-16









MBR0065 Page 1 of 1 7/21/2017 12:52:27PM